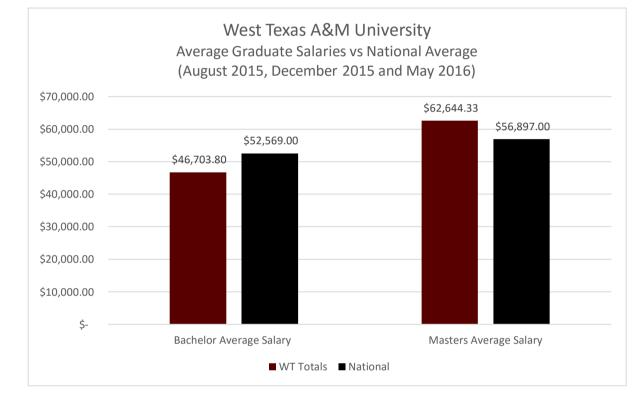
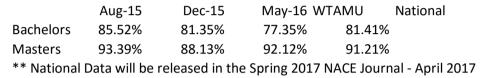
2015-2016 Graduating Class First Destination Summary

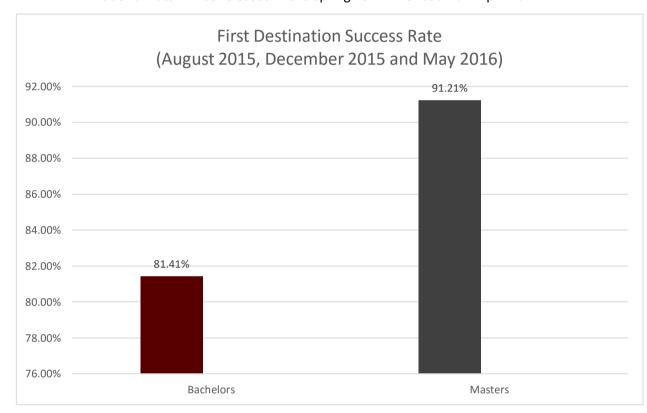
Updated On May 1, 2017																												
Grad Mth/Yr	# In Grad Class	# of Responses	Resp Rate	Туре	Emp	%Resp Emp	Emp In Field	% Resp Emp in Field		% Post Grad Internshi p	Grad School			% PT Resp in Grad Sch	Millitary Service	% Resp in	Service Program	% Service Program	Continue Under-grad	% CU	Not Seeking Emp	% Not Seeking	% Success 1st Destin	Un- employed	% UE	Reported Salary Offers	Avg	Med
A15	344	342	99.42%	All	297	86.84%	259	87.21%	0	0.00%	36	10.53%	n/a	n/a	1	0.29%	0	0.00%	0	0.00%	4	1.17%	98.83%	4	1.17%	222	\$52,565	\$45,873
				FT	265	77.49%	243	91.70%															89.47%			205	\$55,461	\$47,000
				PT	32	9.36%	16	50.00%															21%			17	\$17,643	\$18,077
D15	709	707	99.72%	All	591	83.59%	505	85.45%	3	0.42%	69	9.76%	n/a	n/a	6	0.85%	2	0.28%	3	0.42%	2	0.28%	95.19%	31	4.38%	449	\$49,833	\$45,279
				FT	513	53.95%	470	84.74%															84.16%			412	\$52,759	\$47,723
				PT	78	11.03%	35	12.61%															22.63%			37	\$17,256	\$15,567
M16	980	966	98.57%	All	758	78.47%	632	83.38%	5	0.52%	135	13.98%	5	0.52%	1	0.10%	0	0.00%	8	0.83%	17	1.76%	95.13%	38	3.93%	412	\$55,516	\$49,258
14110	000	000	00.07 70	FT	647	65.91%	574	88.72%		0.0270	133	10.0070	<u> </u>	0.0270		0.1070		0.0070	 	0.0070	1 .,	1.7070	83.64%	- 55	0.0070	387	\$58,120	\$50,318
				PT	111	55.70%	58	52.25%															28.16%			25	\$15,211	\$16,000
Total	2033	2015	99.11%	All	1646	81.69%	1396	84.81%	8	0.40%	240	11.91%	5	0.52%	8	0.40%	2	0.10%	11	0.55%	23	1.14%	96.30%	73	3.62%	1083	\$52,638	\$46,803
				FT	1425	70.72%	1287	90.32%															85.33%			1004	\$55,446	\$48,347
				PT	221	10.97%	109	49.32%							_								25.03%			79	\$16,703	\$16,548

Full Time	Aug-15	Dec-15	May-16	,	WT Totals	National
Bachelor Average Salary	\$ 46,376.80	\$ 44,255.58	\$ 49,479.02	\$	46,703.80	\$ 52,569.00
Bachelor Median Salary	\$ 42,138.67	\$ 39,998.00	\$ 45,000.00	\$	42,138.67	
Masters Average Salary	\$ 62,538.35	\$ 60,656.62	\$ 64,738.02	\$	62,644.33	\$ 56,897.00
Masters Median Salary	\$ 53,161.00	\$ 52,684.00	\$ 54,474.00	\$	53,161.00	



^{***} National Averages taken from the Winer 2016 Salary survey " currently a projection" subject to change





^{**} The National Average First Destination Rate will be released in the Spring 2017 report in April 2017